YLM 120 CELL



IMPROVED POWER NEVER SETTLE FOR LESS

Choosing the best P-type monocrystalline cells, YLM series modules are making the best out of your system. Trust in the expertise of Yingli and well proven technology.

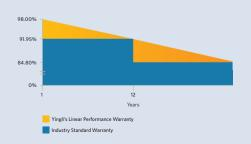
22.3%
CELL EFFICIENCY

12 YEAR

PRODUCT WARRANTY

0-5WPOWER TOLERANCE

25 Years Linear Warranty



YINGLISOLAR.COM



Higher Durability

The multi-busbar design can decrease the risk of the cell micro- cracks and fingers broken.



High Power Density

High conversion efficiency and more power output per square meter, by lower series resistance and improved light harvesting.



Half-cell Design

Less energy loss cased by shading due to new cell string layout and split J-box, and lower cell connection power loss due to half-cell design.



Bigger Cells with better performance

A slight increase of the size of our cells, Boosts the performance of the newest modules by six percent on average.

Yingli Solar

Yingli Energy (China) Company Limited, known as "Yingli Solar", is one of the world's leading solar panel manufacturers with the mission to provide affordable green energy for all. Yingli Solar makes solar power possible for communities everywhere by using our global manufacturing and logistics expertise to address unique local challenges.

YLM 120 CELL

ELECTRICAL PERFORMANCE

Electrical parameters at Standard Test Conditions (STC)									
Module type			YLxxxD-34d 1/2(xxx=Pmax) YLxxxD-34d 1500V 1/2(xxx=Pmax)						
Power output	P _{max}	W	365 370 375 380						
Power output tolerances	ΔP _{max}	W	0/+5						
Module efficiency	η	%	20.04	20.31	20.59	20.86			
Voltage at P _{max}	V _{mpp}	V	33.85	34.05	34.25	34.45			
Current at P _{max}	I _{mpp}	Α	10.79	10.87	10.95	11.04			
Open-circuit voltage	V _{oc}	V	41.05	41.25	41.45	41.65			
Short-circuit current	l _{sc}	Α	11.27	11.35	11.43	11.51			

STC: 1000W/m² irradiance, 25°C cell temperature, AM1.5g spectrum according to EN 60904-3. Average relative efficiency reduction of 3.3% at 200W/m² according to EN 60904-1.

Electrical parameters at Nominal Operating Cell Temperature (NOCT)								
Power output P _{max} W 270.4 274.1 277.8 281.5								
Voltage at P _{max}	V _{mpp}	٧	31.3	31.5	31.7	31.9		
Current at P _{max}	Impp	Α	8.63	8.70	8.76	8.83		
Open-circuit voltage	V _{oc}	V	38.3	38.5	38.7	38.8		
Short-circuit current	l _{sc}	Α	9.12	9.19	9.25	9.32		

NOCT: open-circuit module operation temperature at 800W/m² irradiance, 20°C ambient temperature, 1m/s wind speed.

THERMAL CHARACTERISTICS

Nominal operating cell temperature	NOCT	°C	45± 2
Temperature coefficient of P _{max}	Υ	%/°C	-0.37
Temperature coefficient of V _{oc}	β_{Voc}	%/°C	-0.29
Temperature coefficient of I _{sc}	α _{lsc}	%/°C	0.06

OPERATING CONDITIONS

Max. system voltage	1000V _{DC} /1500V _{DC}		
Max. series fuse rating *	20A		
Operating temperature range	-40°C to 85°C		
Max. static load, front (e.g., snow)	5400Pa		
Max. static load, back (e.g., wind)	2400Pa		
Max. hailstone impact (diameter / velocity)	25mm / 23m/s		

^{*}DO NOT CONNECT FUSE IN COMBINER BOX WITH TWO OR MORE STRINGS IN PARALLEL CONNECTION

CONSTRUCTION MATERIALS

Front cover (material / thickness)	low-iron tempered glass / 3.2mm		
Cell (quantity / material)	120 / monocrystalline silicon		
Frame (material)	anodized aluminum alloy		
Junction box (protection degree)	≥ IP67		
Cable (length / cross-sectional area)	300(300)mm/ 4mm²		

[•] Due to continuous innovation, research and product improvement, the specifications in this product information sheet are subject to change without prior notice. The specifications may deviate slightly and are not guaranteed.

QUALIFICATIONS & CERTIFICATES

IEC 61215, IEC 61730, CE, ISO 9001:2015, ISO 14001:2015, BS OHSAS 18001:2007









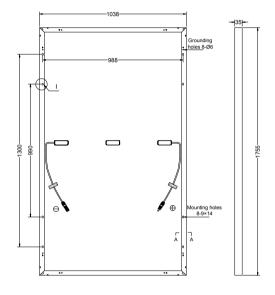
GENERAL CHARACTERISTICS

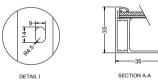
Dimensions (L / W / H)	1755mm/1038mm/35mm		
Weight	19.5kg		

PACKAGING SPECIFICATIONS

Number of modules per pallet	30		
Number of pallets per 40' container	26		
Packaging box dimensions (L / W / H)	1795mm / 1110mm / 1185mm		
Box weight	620kg		

Unit: mm







Warning: Read the Installation and User Manual in its entirety before handling, installing and operating Yingli Solar modules.

Yingli I	Partners:			

Yingli Energy (China) Co., Ltd.

service@yingli.com Tel: +86-312-8922216

YINGLISOLAR.COM



[•] The data do not refer to a single module and they are not part of the offer, they only serve for comparison to different module types.