
YLM-J 132 CELL (M10)

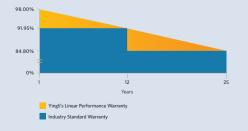


22.5% CELL EFFICIENCY

12 YEAR PRODUCT WARRANTY

O-5W POWER TOLERANCE

25 Years Linear Warranty





IMPROVED POWER NEVER SETTLE FOR LESS

YLM series product, using multi-busbar design, reduced the cells silver paste consumption, improved cells efficiency, achieved the higher modules power output.

Higher Durability

The multi-busbar design can decrease the risk of the cell micro- cracks and fingers broken.

High Power Density

High conversion efficiency and more power output per square meter, by lower series resistance and improved light harvesting.



Half-cell Design

Less energy loss cased by shading due to new cell string layout and split J-box, and lower cell connection power loss due to half-cell design.

Large size cell

The large cell design effectively increases module peak power and effectively reduces BOS costs, thereby reducing system costs.

Yingli Solar

Yingli Energy (China) Company Limited, known as "Yingli Solar", is one of the world's leading solar panel manufacturers with the mission to provide affordable green energy for all. Yingli Solar makes solar power possible for communities everywhere by using our global manufacturing and logistics expertise to address unique local challenges.

YINGLISOLAR.COM

YLM-J 132 CELL (M10)

ELECTRICAL PERFORMANCE

Electrical parameters at Standard Test Conditions (STC)

Module type)-45e 1/2 (xxx= 5e 1500V 1/2 (x		
Power output	P _{max}	w	475	480	485	490	495
Power output tolerances	ΔP_{max}	W			0/+5		
Module efficiency	η"	%	20.00	20.21	20.42	20.64	20.85
Voltage at P _{max}	V _{mpp}	V	37.62	37.77	37.93	38.08	38.23
Current at P _{max}	l _{mpp}	А	12.63	12.71	12.79	12.87	12.95
Open-circuit voltage	V _{oc}	V	44.79	44.94	45.09	45.24	45.39
Short-circuit current	I _{sc}	А	13.52	13.60	13.67	13.75	13.83

STC: 1000W/m² irradiance, 25°C module temperature, AM1.5g spectrum according to EN 60904-3. Average relative efficiency reduction of 3.3% at 200W/m² according to EN 60904-1.

Electrical parameters at Nominal Operating Cell Temperature (NOCT)							
Power output	P _{max}	W	353.4	357.1	360.8	364.6	368.3
Voltage at P _{max}	V _{mpp}	V	35.0	35.1	35.3	35.4	35.5
Current at P _{max}	I mpp	Α	10.10	10.17	10.23	10.30	10.36
Open-circuit voltage	V _{oc}	V	41.9	42.1	42.2	42.4	42.5
Short-circuit current	I _{sc}	A	10.92	10.99	11.05	11.11	11.17

NOCT: open-circuit module operation temperature at 800W/m² irradiance, 20°C ambient temperature, 1m/s wind speed.

THERMAL CHARACTERISTICS

Nominal operating cell temperature	NOCT	°C	45± 2
Temperature coefficient of P_{max}	Y	%/°C	-0.35
Temperature coefficient of V_{oc}	β_{Voc}	%/°C	-0.27
Temperature coefficient of I_{sc}	α _{lsc}	%/°C	0.05

OPERATING CONDITIONS

Max. system voltage	$1000V_{DC}$ or $1500V_{DC}$
Max. series fuse rating	25A
Operating temperature range	-40°C to 85°C
Max. static load, front (e.g., snow)	5400Pa
Max. static load, back (e.g., wind)	2400Pa
Max. hailstone impact (diameter / velocity)	25mm / 23m/s

DO NOT CONNECT FUSE IN COMBINER BOX WITH TWO OR MORE STRINGS IN PARALLEL CONNECTION

CONSTRUCTION MATERIALS

Front cover (material / thickness)	low-iron tempered glass / 3.2mm		
Cell (quantity / material)	132 / monocrystalline silicon		
Frame (material)	anodized aluminum alloy		
Junction box (protection degree)	≥ IP67		
Cable (length / cross-sectional area)	300 mm / 4mm ²		

• Due to continuous innovation, research and product improvement, the specifications in this product information sheet are subject to change without prior notice. The specifications may deviate slightly and are not guaranteed.

• The data do not refer to a single module and they are not part of the offer, they only serve for comparison to different module types.

QUALIFICATIONS & CERTIFICATES

IEC 61215, IEC 61730, CE, CQC, ISO 9001:2015, ISO 14001:2004, BS OHSAS 18001:2007, SA 8000





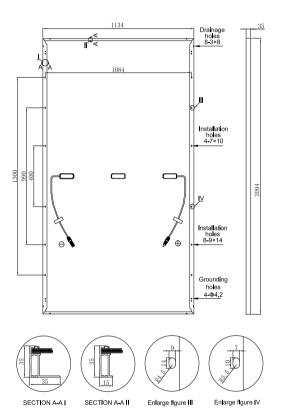
GENERAL CHARACTERISTICS

Dimensions (L / W / H)	2094×1134×35mm		
Weight	26.3kg		

PACKAGING SPECIFICATIONS

Number of modules per pallet	31		
Number of pallets per 40' container	22		
Packaging box dimensions	2110//1110/1245		
(L / W / H)	2110×1110×1245mm		
Box weight	870kg		

Unit: mm





Warning: Read the Installation and User Manual in its entirety before handling, installing and operating Yingli Solar modules.

Yingli Partners:

Yingli Energy (China) Co., Ltd. service@yingli.com Tel: +86-312-8922216

YINGLISOLAR.COM

